

Do we trust self-driving cars? Social acceptance of automated mobility

CINEA Lunchtime Session – 09/09/2021

Pedro Alfonso Pérez Losa

Project Officer

Sector C.3.4 – Automated Transport

Department C (Green research and Innovation) – Unit C.3 – Horizon Europe Transport

European Climate, Infrastructure and Environment Executive Agency

Opening



Agenda

- Opening Patrik Kolar (HoD C)
- Presentation about Automated Mobility Pedro A. Perez Losa (PO C3.4)
- Social acceptance and Driver Behaviour H2020 Project coordinators
- Discussion and Q&A
- Closing remarks Marcel Rommerts (HoU C3)



CINEA and Automated Transport



Automated Transport Team – Sector C.3.4















Department C (Green research and Innovation)
Unit C.3 – Horizon Europe Transport
Sector C.3.4 – Automated Transport



Benefits of self-driving cars



• Safety: Reduction of accidents and fatalities

• Environment : Reduction of transport emissions

• Inclusiveness : Mobility for all

Competitiveness: Strength technical leadership



What is an Automated vehicle? and CCAM?

- Autonomous : Self-aware (it makes its own choices)
- Automated : Vehicle follows our orders
- Self-Driving: Automated with human passengers
- Connected, Cooperative & Automated Mobility (CCAM)
 - CCAM partnership





Levels of Driving automation



Driver monitors environment







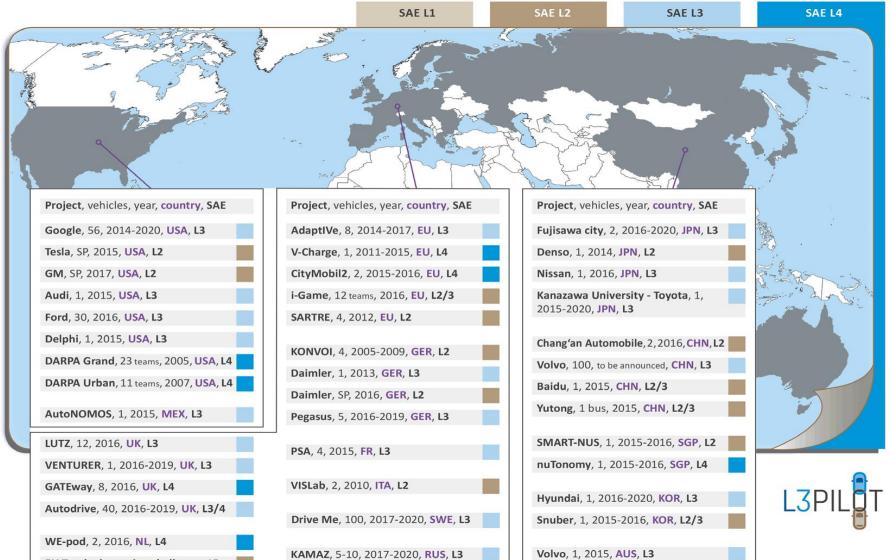
FULLY



Worldwide AD tests on public roads

EU Truck platooning challenge, 15,

2016, NL, L2/3





Flagship Automated Road Transport 'Horizon 2020' projects

Projects' Acronym



Large Scale Pilots
of automated driving systems for passenger vehicles







Fully automated urban road transport and shared AV fleets in urban areas







Multi-brand truck platooning and autonomous real logistics operations







What is coming up?



Technology



Human-related aspects



Regulatory framework



CCAM projects Social acceptance and Driver behaviour



Importance of social acceptance

High Awareness, Low social acceptance.



Automated vehicle with or without any human operator supervision.

• Efforts are needed to raise awareness of the CCAM options and their implications.



Importance of driver behaviour

Behaviour and reaction under different scenarios.



• Transition of control: Take the control of the vehicle.

Drivers have to pay attention to the actions of the self-driving cars.



On-going projects

• Focused to increase social acceptance and enhance driver behaviour.

These cover all transport modes as well as multiple scenarios.

Results will feed into projects to be funded under Horizon Europe.











Questions addressed to our speakers

- How do people react on board an autonomous vehicle?
 Which are the most likely issues on board?
 How do passengers/drivers respond then?
- Which factors influence their reactions?
 - e.g. education/training, automation level, traffic scenario, ...?
- What about other people? e.g. other drivers, passengers, pedestrians, ...
- What surprised you from the tests results?
- What did not work during the tests?
- Any lesson learnt?











Social acceptance and Driver Behaviour by H2020 Project coordinators



Presentations

















Drive2theFuture Coordinator









http://www.drive2thefuture.eu/





Drive2theFuture at a glance

assess

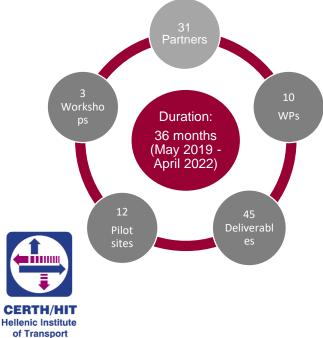
including

Drive2theFuture

develops

in order to























deepblue







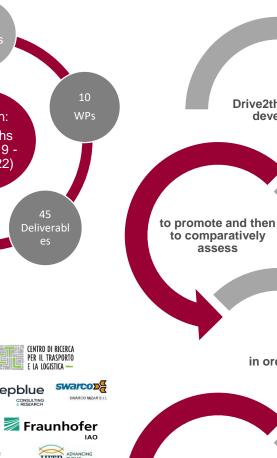












- training.
- · HMI concepts,
- incentives policies
- other cost-efficient measures
- several alternative connected, shared and automated transport **Use Cases**
- for all transport modes
- · with all types of users (drivers, travellers, pilots, VRUs, fleet operators and other key stakeholders)
- · understand,
- simulate.
- regulate
- optimize their sustainable market introduction

- societal awareness creation.
- acceptance enhancement
- training on use

Drive2theFuture's mission is to prepare "drivers", travellers and vehicle operators of the future to accept and use connected, cooperative and automated transport modes and the industry of these technologies to understand and meet their needs and wants.

Road

- · RO-1: Oslo (TOI)
- RO-2: Karlsruhe (FZI)
- · RO-3: Versailles (IFSTTAR/VEDECOM)
- RO-4: Warsaw (PZM)
- RO-5: Vienna (AIT/WL)
- RO-6: Brussels (VUB/VIAS)
- RO-7: Rome (SWM)
- RO-8: Linkoping (VTI)

Rail

- RA-1: Linkoping (VTI)
- · RA-2: Berlin (TUB)

Maritime

• MA-1: Faaborg (TUCO)

Aviation

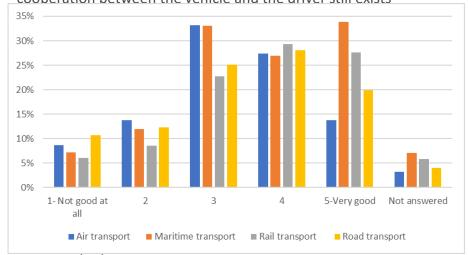
· AV-1: Rome (DBL)

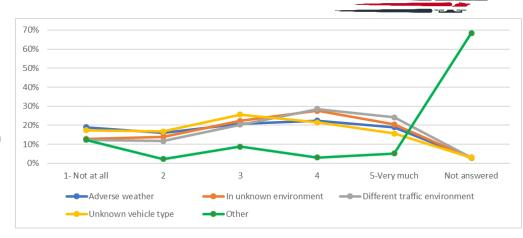


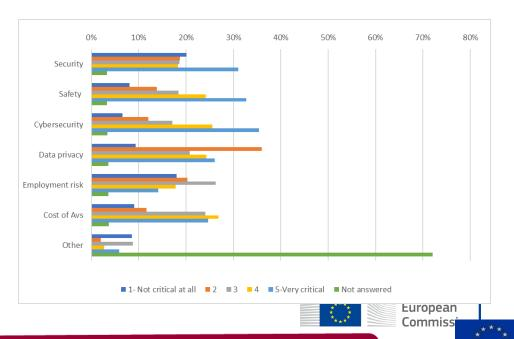
Reaction to AVs

DRIVE2
THE FUTURE

- ➤ 48% has a good or a very good opinion
- Level 3 most preferred (apart from L1)
- > 52.7% would use automation in a *different traffic environment* (i.e. left or right driving), followed by *unknown environments* (i.e. foreign country, unknown city, rural area or countryside) with 48%
- ➤ 61% find cybersecurity to be critical or very critical. Safety is the next most important concern of the users (with 56.4%)
- > 55% think speed limits should be the same, while 33% would like AVs to have speed restrictions
- Employment: 41.8% think automation will cause job losses in the road transport sector, 25.7% believe that automation will bring new jobs
- Comparing across modes, slight differences among them are noticed, with the respondents being mostly neutral in the case of air and maritime transport, while expressing a more positive opinion for the rail and road transport
 - ☐ Preferences on the automation levels of all modes, focused on the lower and/or middle levels, where cooperation between the vehicle and the driver still exists

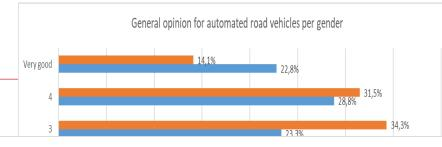


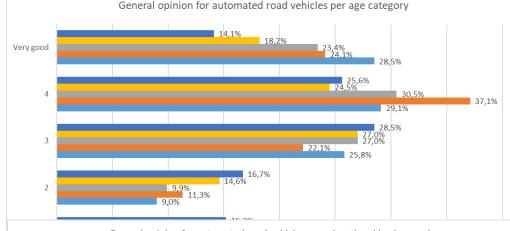


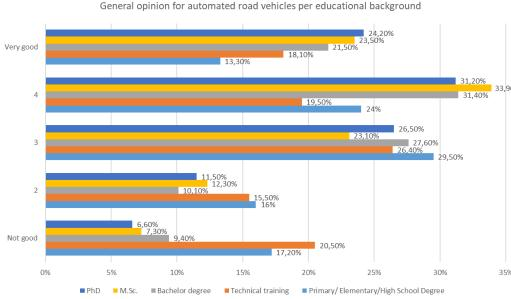


Factors influencing reactions

- Frequency of interaction with AVs (both for in-vehicle and other road users) positive influence of acceptance by experience
- ➤ Gender and age the main factors
 - ☐ VRUs,
 - ✓ Females feel safer and their behaviour is influenced more with out of vehicle indication of status Males usually ignore the signs
 - ✓ Younger people perceive better the enhanced safety of AVs
 - ✓ Elderly people ignore the indications of AVs operation mode
- ➤ Overall opinion on AVs
 - □45,6% of women and 51.6% of men have good or very good opinion on Avs, while 7.5% and 12.3 respectively have a not good one.
 - ☐ Younger people have a more positive view (about 60% for ages 18-45), while the elderly are more hesitant towards AVs (about same percentages for positive/negative views)
- ➤ Role in the traffic (driver/passenger/VRU)
- > Education level
 - ☐ Bachelor degree or higher significantly more positive opinion.









Other road users

- ➤ Cyclists vs AV Shuttle
 - ☐ More positive after interaction experience
 - □50% uncertain if it will stop
 - □1/3 cross as they know it will stop
- ▶ Passengers
 - □ Overall positive reaction
 - ☐ Feeling of safety & confidence (however, mainly due to low speeds)
 - □ Divided answers on the necessity of operator after experience. Before getting on board vast majority expressed the need of driver/operator
 - ☐ Positive on the usability and necessity of external HMI indicating AV operation
- ➤ Other drivers
 - □ Enhanced number of overtaking, due to AV low speed, may influence negatively road safety



Surprising findings



- Cyclists' answers were divided on whether they would provide right of way to AV shuttle or cross anyway trusting it will stop
- ➤ AV shuttle passengers divided answers on the necessity of an onboard operator — although higher percentage of accepting "no operator" after being on board.
- Tendency of increased of increased number of overtaking manoevres if AVs continue to operate at low speeds.



Shortcomings



- COVID-19 outbreak coincided with the beginning of the testing
 - ☐ Measures were taken to the maximum possible level to operate without risk
 - ☐ Delays in certain pilots due to national restrictions, pro the execution of the tests for extensive time period



Lessons learned



- ➤ Still not completely trusting the system lower levels of autonomy preferred (preliminary preference over L3!)
- Conspicuity HMI desirable mostly out of the vehicle, clearly indicating the operation mode
- >Acceptance, trust and willingness-to-have raise with familiarisation
- Enhancement of AV operation speed may better integrate them in the traffic flow and reduce conflicts with surrounding traffic, but it may reduce perceived safety of passengers and VRUs.



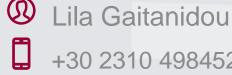












+30 2310 498452



lgait@certh.gr



www.hit.certh.gr











Luc VANDENABEELE





PROJECT OVERVIEW

- Enhance driver behavior and acceptance of connected, cooperative and automated transport
- 13 partners
- 7 countries
- 34 deliverables
- **Start date** 06.01.2019
- **Duration** 36 + 6 months
- **Budget** € 3.974.041,25

SURVEYS

Strongly agree [

SIMULATORS





TRAININGS





5 PILOT STUDIES



High-capacity autonomous bus



Autonomous driving training



Autonomous bus shuttle line



Shared connected transport



Vulnerable travellers

Guide2Autonomy



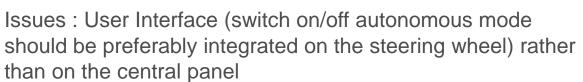


BEFORE/AFTER TESTING

• Evolution over time: Most people seem to be nervous and/or skeptical before boarding but usually gain **great confidence** after trying the vehicles









Issues: Lack of human support must be compensated by ICT solution on board and crucial information about the vehicle environment and status is of essence



Issues: Lack of human support must be compensated by ICT solution on board and crucial information about the vehicle environment and status is of essence



Information received before boarding and tech-savvyness are very important factors





- Most importantly is previous experience with CAV technology
- Traffic scenario is also changing their attitudes (presence or not of pedestrian crossing, level of autonomy, traffic density urban - highway)



PASSENGERS IN AUTONOMOUS BUS

LEVEL 5












PEDESTRIANS

About User Interface

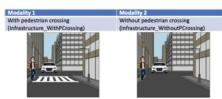








About the context/scenario







VULNERABLE PEOPLE

LEVEL 5



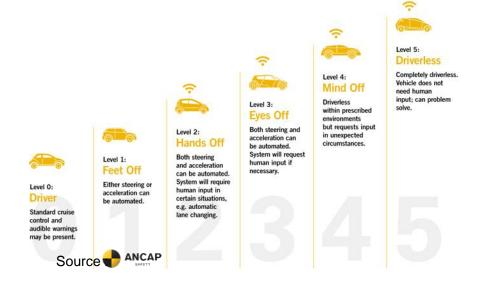









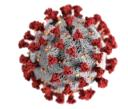
CAV Terminology?



User Interface understanding?



Difficulties to enroll during COVID

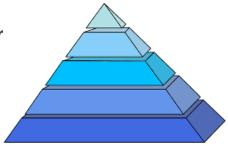


Need for standardisation (for cav communication and behavior) and need for training (sessions in schools and in driving schools)

 Information campaigns are not sufficient. Need to test and to experiment by themselves to increase the acceptance

Information vs Experimentation

• CAV are only of interest if the base of transport infrastructure of the surr and works well. Without this base, CAV do not improve the experience.





Thanks for your attention

- CONTACT: Luc Vandenabeele Coordinator
- EMAIL
 - info@pascal-project.eu
- WEB SITE
- in
- https://www.pascal-project.eu
- f
- https://www.linkedin.com/company/pascalprojecteu
- https://www.facebook.com/pascalprojecteu/



PasCAL project has received funding from the European Union's Horizon 2020 research and innovation programme under grant agreement No 815098





SUpporting acceptance of automated VEhicle

Nicolás Palomares

Instituto de Biomecánica de Valencia (IBV)

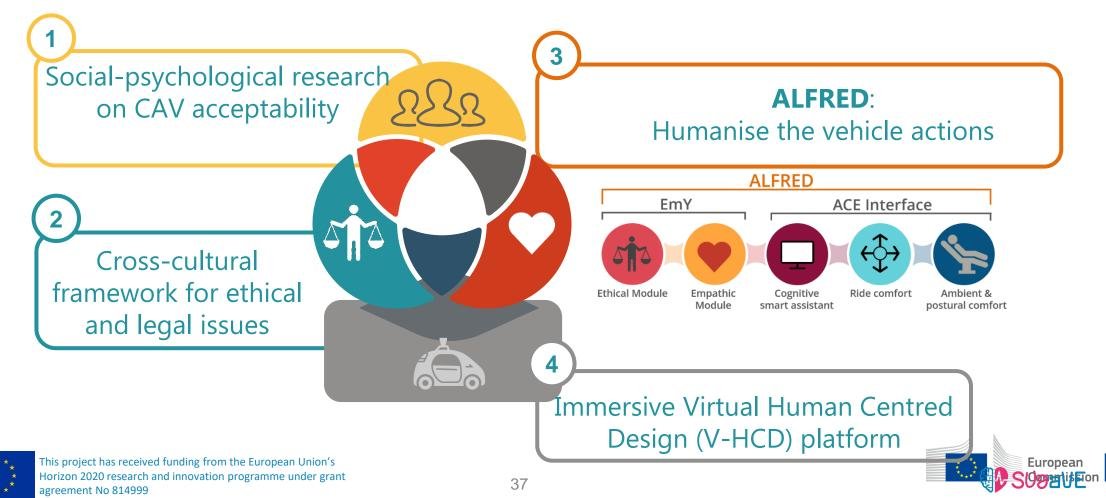




This project has received funding from the European Union's Horizon 2020 research and innovation programme under grant agreement No 814999 European

The SUaaVE approach

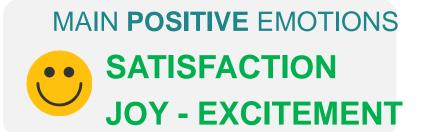
 Enhance public acceptance of highly automated CAVs (L4+) by increasing trustworthiness.



How do people react on board an autonomous vehicle?

Reaction is directly linked with the emotion felt on board.







Which are the most likely issues on board?

- Sense loss of control.
- Lack of understanding on current driving situations.
- **Feeling** neglected and treated like **a cargo** to be delivered.

How do passengers/drivers respond then?


- The **response** (and behaviour) is the **expression of the emotion**.
- Negative emotional reactions might interfere with acceptance and use.







What about other persons?



 Acceptability of cyclists is slightly lower than of drivers.



High acceptability of road users with disabilities because of perceived convenience (CAV could enhance their mobility).

Which factors influence their response?



 People with higher education rated self-driving cars as safer than people with lower education.



 Automated vehicles are more acceptable for people with a high interest in technology.



 Greater perceived environmental sustainability is related to greater acceptability.



 Greater driving frequency is related to lower perceived safety of automated vehicles.



 Women care especially more about control and environmental sustainability. Women scored significantly lower on acceptability.


Deliverable 1.2. Model and guidelines depicting key psychological factors that explain and promote public acceptability of CAV among different user groups. RuG





What surprised you from the tests results?

- After experiencing CAV, perceived safety and trust in CAV technology increase.
- Ethics policies protecting the most vulnerable road user are perceived acceptable, trustworthy, respecting human life, and fair both by passengers and pedestrians.
- The emotional state of the participants from different situations can be estimated by their physiological signals.
- Minimize secondary information from the HMI and inform passenger about the vehicle action only when necessary.



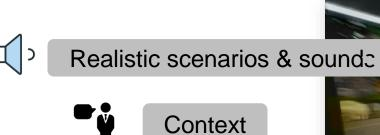




What did not work during the tests? Any lesson learnt?

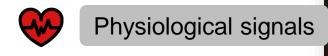
Pilot test Test

Engagement of participants


















Conclusions



Acceptance high has emotional component.



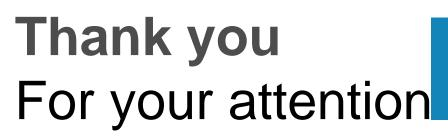
EMPATHIC VEHICLES. <u>Understand how</u> we feel, adapting the vehicle behavior.



User-friendly interface.



High immersivity for testing.





Project Title: SUpporting acceptance of automated **VEhicle**

Consortium:























http://www.suaave.eu









Building Acceptance and Trust in Autonomous Mobility

Do we trust self-driving cars?

Social acceptance of autonomous mobility

Stefano Bianchi

R&I Manager & Trustonomy Coordinator































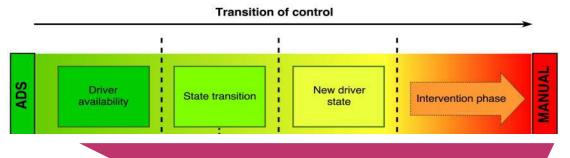








Multidisciplinary approach





ASSESSMENT OF DRIVER STATE MONITORING (DSM) systems



AUTOMOTIVE TECHNOLOGY ASSESSMENT





Novel DRIVER TRAINING tools and curricula for human drivers of ADS

MEASURE PERFORMANCE, TRUST AND ACCEPTANCE of human drivers of ADS







ADS performs L3 – L4 the *dynamic* driving task

Human driver in L0 – L2 charge, ADS incremental support

Request to Intervene (RtI)

Transition of control





AUTOMATED-DECISION-SUPPORT FRAMEWORK, covering liability concerns and risk assessment



Define a DRIVER INTERVENTION PERFORMANCE ASSESSMENT (DIPA) framework

AUTOMATED VEHICLE RESEARCH





L5



How do people react on board an autonomous vehicle*?

- Drivers usually are quite confident to pass control to the AV,
 with glance switching to ensure safe passage
- Generally understanding their role in the driver-AV partnership with smooth "baton passing" in Rtl scenarios
- Reaction depends on: automation level, knowledge, familiarity (with modern technologies) and personal circumstances

Young people show greater self-confidence and trust in ADS

Less likely to question the correct operation of ADS More likely to relinquish control of the vehicle

*AV simulators used in 1st iteration of trials





Which factors influence their response?

Actions required following the Rtl seem to have effects on trust

Simple monitoring action = vs Brake rapidly or change lanes ▼

- Reaction is influenced by: knowledge of the system, knowledge of UI and communication and (mostly) awareness of limitations
 - Familiarity with the system → know when to keep ready to intervene when near to system limits
 - Operational awareness → more confidence in ADS, more decisive and effective reactions
- Tendency to engage in Non-Driving Related Tasks (NDRT) significantly varies
 - NRDT cause distraction → Reaction time ▲
 - Higher education → NDRT attention▼
 - NDRT engagement: generally > in men than women
 - Age ▲ → NDRT attention ▲



What surprised you from the survey results?

Drivers tend to overestimate their skills behind the wheel ("above-average")

but ~20% of respondants caused an accident or a collision → actual abilities?

- Despite awareness of positive impact of driving automation systems on safety, many people still do not know use them properly
 - Only 6% of participants received training on the use of driver support systems (i.e., know how to use them safely and consciously)
 - drivers' ignorance about ADS could paradoxically lead to more accidents
 - Learning by driving / Learning by mistakes instead of proper training
 - additional stress and mental workload.
 - negative impact on: perception of traffic situations, attention, awareness and ability to intervene in dangerous situations

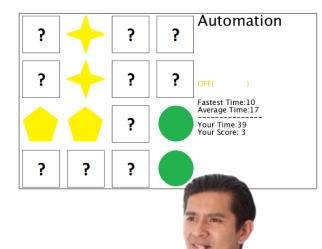


What surprised you from the tests results?

- Drivers became rather addicted to playing the distracting game provided
 - When full AD is operational, some drivers barely look up to the road
- Most drivers are sensitive to changes in criticality and urgency of the Rtl scenarios
- If trust is reduced, it is quite quickly regained
- Disengagement: people less likely to take their eyes off the road, compared to either remove hands or feet
- Preferred HMI signals for Rtl:
 - intense colour (orange / red) hands-on-wheel icon displayed on HUD + seat vibration
- 15 minutes of training effectively reduce the "fear" of using AV
- ~70% of respondents stated:

"AV-related driver training should be mandatory"

(both practical training and e-learning)









Shortcomings, lessons learnt & take-aways

- COVID-19 PANDEMIC EFFECTS
 - Temporary denied/limited access to labs and facilities, also for researchers
 - Limited possibility to involve external trainees/participants restrictions/safety rules
 - Additional expenses & longer timing sanification of facilities/assets/vehicles/simulators
- Trust influences how AV technology is used and accepted
- Trust is affected by type of Rtl events and by the Rtl interface
- Insufficient knowledge may lead to distrust or overconfidence on ADS
- Current driver training-related regulations do not provide necessary practical skills and knowledge the recently introduced systems driver curricula to be developed
- Future ADS drivers need preparation to safely perform the driving task, cooperate with the vehicle, understand its limitations and normal behaviour

2nd ITERATION OF TRIALS ON-GOING









www.h2020-trustonomy.eu



https://www.youtube.com/channel/UC8otWxvxvspPpGrFDQspTLA



https://twitter.com/HTrustonomy





https://www.linkedin.com/in/trustonomy-project-15878b18a/



https://www.facebook.com/Trustonomy/



Trustonomy has received funding by the European Union's Horizon 2020 research and innovation programme under Grant Agreement N° 815003

Thank you!

stefano.bianchi@algowatt.com

Discussion / Q&A



Discussion / Q&A

- Future expectations/solutions to increase CCAM social acceptance and enhance driver behaviour.
 - Awareness on opportunities and challenges of automated mobility
 - Ethics aspects
 - International aspects (CCAM beyond Europe)
 - Social acceptance and driver behaviour in automated mobility



Closing remarks



Thank you for your attention - CINEA



cinea.ec.europa.eu/



@CINEA_EU



European Climate, Infrastructure and Environment Executive Agency





CINEATube

